
WHERE TO...

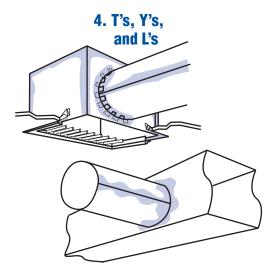
...SEAL HEATING & COOLING AIR DUCTS WITH MASTIC

Leaking air ducts can be found in attics, crawlspaces, basements, garages, closets, ceilings and walls. Sealing all joints and seams with RCD Mastics® will reduce wasted energy, lower monthly energy bills, reduce carbon emissions, and improve indoor air quality and comfort.



Seal those areas highlighted in blue with Mastic.

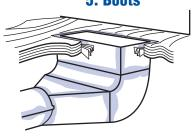




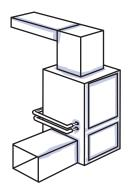








3. Plenums and Air Handlers





HERE'S WHAT YOU'LL NEED TO GET STARTED:

- Flashlight and/or head lamp with fresh batteries.
- Attics with no flooring; a work board you can move around that will support your weight and span across two joists.
- One gallon pail and two or three caulk tubes of #6 Mastic[®].
- #115 Caulk Gun™, Mastic brush and Fin & Plenum Brush™.
- 2-3 pairs of latex throw away gloves (when only your hand will fit).
- One roll of Glasscoat mesh.
- 2-3 cloths and a can of #34 Coil & Fin Cleaner for wiping joints clean before applying mastic and for clean up.
- Utility knife and telescoping inspection mirror.
- Pliers, screw driver and tin snips (you never know what you'll run into).

RCD, Doug and specific product designations are all trademark protected symbols owned by RCD Corp